

EN Seefire



INTRODUCTION

EN Seefire is a natural louvred ventilator that is available in a wide range of sizes, louvre options and control options. It is suited to most industrial and commercial buildings and can provide both day to day and smoke ventilation, as well as permit the entry of natural daylight if fitted with glass or polycarbonate blades.

EN Seefire can also be installed in the vertical either for low level air inlet or for high level extract.

Louvred ventilators are popular with Specifiers and Contractors because of the wide range of options available, and with Building Operators and Owners because of their simplicity and low maintenance. They are among the most cost-effective kinds of natural ventilators.

FEATURES & BENEFITS

Wide range of applications - EN Seefire is classed as a dual purpose ventilator, providing both day to day and smoke control ventilation. Polycarbonate and glass versions allow the entry of natural daylight. EN Seefire is also often used as a termination piece for large ducted or air handling systems. There are pneumatic, electronic or hand controls and a wide range of louvre types, accessories and finishes.

High performance - EN Seefire is aerodynamically efficient and has a high resistance to weather.

Proven performance - EN Seefire has been exhaustively tested and certified to EN 12101-2: 2003 in accredited third party test laboratories. For further details, see page 5.

Easy to install - EN Seefire is delivered fully assembled to site and may be installed at any angle from the horizontal to the vertical. It has a wide range of base profiles to suit all sheeting, curb or glazing applications. A variable flanged variant is available for vertical installation into curtain walling, glazing or prepared openings.

Weathered ventilation - EN Seefire can be installed onto a Colt Weatherlite ventilated upstand module for natural ventilation irrespective of weather conditions. **Durable** - EN Seefire is manufactured from tough, corrosion resistant aluminium, alloy, grade 3005 in accordance with EN573-3, with stainless steel fixings. Louvres pivot on double nylon UV- resistant bearings.

Quality of manufacture - EN Seefire is manufactured under the BS EN 9001 quality standard. Each unit is given a functional test before despatch.

Low maintenance - EN Seefire units have very low maintenance requirements.

Design service - Colt provides a pre-order design service. Please contact Colt for more information relating to the application, specification, installation or servicing of EN Seefire.

- The Treasury, Londor
- 2 Coopers Square, Burton-upon-Trent
- 3 Gun Wharf Quays, Portsmouth
- 4 BDF, Milton Keynes
- 5 NS Station, Best, the Netherland
- 6 BMW, Hams Hall.
- 7 Wulfren Centre, Wolverhampto
- 8 Leprosy Relief Association, Singapore.



OPTIONS

Louvres

- Single skin aluminium (with option of low-loss brush seals to minimise air leakage or dust entry when closed)
- Insulated double skin aluminium (with option of low-loss brush seals)
- Twin wall opaque or clear
- polycarbonate, with rubber sealsSingle skin laminated or toughened

glass, with rubber seals

Flanges

For installation of EN Seefire into a facade, whether this is into curtain walling, glazing or prepared openings, a front-flanged variant is available. The flange position is variable, depending on how far out from the building the ventilator is allowed to protrude. For fixing details, see pages 12 and 13.

Controls

- 24v dc or 230v ac OPV addressable electronic controls: failsafe open or close, or power to open and close. Option of a thermal release mechanism to open the vent at a pre-defined temperature (72, 93 or 141°C) irrespective of the incoming control signals. For more details, see page 10.
- Pneumatic controls: failsafe open or close, or double locking. Option of a thermal release mechanism to open the vent at a pre-defined temperature (68 or 93 °C). irrespective of the incoming control signals.

Manual. Option of a thermal release mechanism to open the vent at a predefined temperature (72, 93 or 141°C) irrespective of the incoming control signals.

EN Seefire may be linked to a Weatherbeater controller to ensure that it closes when it is raining.

Guards

Birdguards, insect guards, security guards or burglar guards are available as factory fitted options.

Other accessories

Optional accessories include fusible link shields, base extension plates, base covers and supports, sheeting closure pieces.

Paint finishes

EN Seefire is available mill finish, polyester powder coated to a RAL colour, or with a special finish such as PVF2. Opposite: Sony, the Netherlands.

TESTING

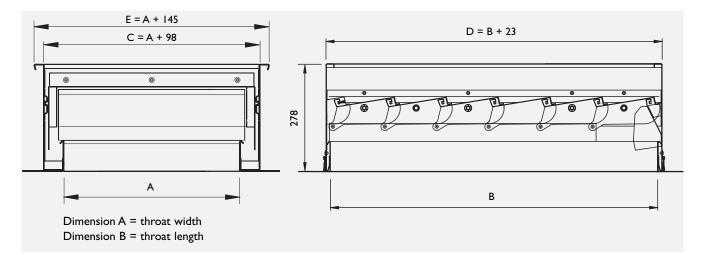
EN Seefire has been successfully designed and tested by accredited third party test laboratories in accordance with EN 12101-2: 2003 according to the following parameters.



Parameter	Objective	Result
Opening against side wind of 10 m/s	Ventilator will open in a strong wind	Pass
Aerodynamic tests	Ventilator will perform as efficiently as specified. Tested with the above mentioned side wind	See tables on pages 8-9
Reliability or lifecycle	Ventilator will be reliable	l 1,000 open and close cycles, rated as a dual purpose ventilator
Snow	Ventilator will open and remain open under load	Varies according to size. EN Seefire meets SL 250 over the complete range.
Wind suction load	When closed the ventilator has to withstand the negative (suction) pressure of the class.	Varies according to louvre type. EN Seefire meets WL 1500 (1.5 kPa) with louvre blades wider than 1.5m, and WL 3000 (3.0 kPa) with louvre blades under 1.5m wide.
Low internal temperature	Ventilator will be reliable at low temperature	EN Seefire will operate at temperatures of down to -25°C.
Resistance to heat	In a fire situation the ventilator will open and stay open, and the area of the opening will not decrease by more than 10%.	EN Seefire meets B 300 (300°C for 30 minutes).

Hong Kong International Exhibition Centre.

DIMENSIONS



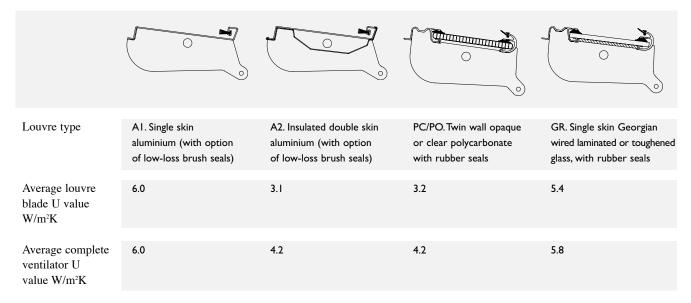
	Width code									
	06	10	12	15	18	22				
Dim										
Α	426	876	1026	1326	1626	2000				
С	524	974	1124	1424	1724	2098				
Е	571	1021	1171	1471	1771	2145				

	Length code												
	10	13	14	15	18	22	25	27	29	30	32	36	38
Dim													
В	705	971	1104	1237	1503	1902	2168	2434	2567	2700	2966	3365	3498
D	728	994	1127	1260	1526	1925	2191	2457	2590	2723	2989	3388	3521





LOUVRE TYPES, UVALUES & AIR PERMEABILITY



For a low-loss ventlator air permeability varies between 130 and 230m²/h/m² at 50 Pa, depending on ventilator size.



WEIGHTS

The controls options affect the weight of the ventilator.

Add 5kg for OPV electronic controls, 2.8kg for pneumatic controls and 1kg for manual controls.

AERODYNAMIC PERFORMANCE

	Width code						
Length code	06	10	12	15	18	22	
10	8.5	16.3	19.8	28.0	37.3	40.8	
13	10.5	19.3	22.8	31.5	41.8	45.8	
14	10.5	19.3	22.8	31.5	41.8	45.8	
15	12.5	22.3	25.8	35.0	46.3	50.8	
18	14.5	25.3	28.8	38.5	50.8	55.8	
22	17.5	29.8	33.3	43.8	57.5	63.3	
25	19.5	32.8	36.3	47.3	62.0	68.3	
27	21.5	35.8	39.3	50.8	66.5	73.3	
29	22.5	37.3	40.8	52.5	68.8	75.8	
30	23.5	38.8	42.3	54.3	71.0	78.3	
32	25.5	41.8	45.3	57.8	75.5	83.3	
36	28.5	46.3	49.8	63.0	82.3	90.8	
38	29.5	47.8	51.3	65.0	84.5	93.7	

A = Measured throat area Av (m²)

			Width c	ode		
Length code	06	10	12	15	18	22
10	0.30	0.62	0.72	0.93	1.15	1.41
13	0.41	0.85	1.00	1.29	1.58	1.94
14	0.47	0.97	1.13	1.46	1.80	2.21
15	0.53	1.08	1.27	1.64	2.01	2.47
18	0.64	1.32	1.54	1.99	2.44	3.01
22	0.81	1.67	1.95	2.52	3.09	3.80
25	0.92	1.90	2.22	2.87	3.53	4.34
27	1.04	2.13	2.50	3.23	3.96	4.87
29	1.09	2.25	2.63	3.40	4.17	5.13
30	1.15	2.37	2.77	3.58	4.39	5.40
32	1.26	2.60	3.04	3.93	4.82	5.93
36	1.43	2.95	3.45	4.46	5.47	6.73
38	1.49	3.06	3.59	4.64	5.69	7.00

B = Coefficient Cv

	Width code								
Length	06	10	12	15	18	22			
code									
10	0.70	0.65	0.65	0.65	0.65	0.65			
13	0.70	0.65	0.65	0.65	0.65	0.65			
14	0.70	0.65	0.65	0.65	0.65	0.65			
15	0.70	0.65	0.65	0.65	0.65	0.65			
18	0.70	0.65	0.65	0.65	0.65	0.65			
22	0.70	0.65	0.65	0.65	0.65	0.65			
25	0.70	0.65	0.65	0.65	0.65	0.65			
27	0.70	0.65	0.65	0.65	0.65	0.65			
29	0.70	0.65	0.65	0.65	0.65	0.65			
30	0.70	0.65	0.65	0.65	0.65	0.65			
32	0.70	0.65	0.65	0.65	0.65	0.65			
36	0.70	0.65	0.65	0.65	0.65	0.65			
38	0.70	0.65	0.65	0.65	0.65	0.65			

AERODYNAMIC PERFORMANCE continued

C = Aerodynamic free area AvCv (m²)

	Width code							
Length	06	10	12	15	18	22		
code								
10	0.21	0.40	0.47	0.61	0.75	0.92		
13	0.29	0.55	0.65	0.84	1.03	1.26		
14	0.33	0.63	0.73	0.95	1.17	1.44		
15	0.37	0.70	0.82	1.07	1.31	1.61		
18	0.45	0.86	1.00	1.30	1.59	1.95		
22	0.57	1.08	1.27	1.64	2.01	2.47		
25	0.65	1.23	1.45	1.87	2.29	2.82		
27	0.73	1.39	1.62	2.10	2.57	3.16		
29	0.77	1.46	1.71	2.21	2.71	3.34		
30	0.81	1.54	1.80	2.33	2.85	3.51		
32	0.88	1.69	1.98	2.56	3.13	3.86		
36	1.00	1.92	2.24	2.90	3.56	4.37		
38	1.04	1.99	2.33	3.01	3.70	4.55		

EN OPV CONTROLS Colt recommends use of 24v de or 230v ac OPV electronic controls. EN OPV backup unit offering two independent revolutionises the control and operation of power sources to operate a ventilator, in smoke control systems, enabling all addressable equipment to be integrated within a complete intelligent electronic control system, enabling any alterations to the scheme to be accommodated by simple changes in the software, and allowing monitoring and fault-diagnostics.

The user can operate the system manually at the control panel keypad and can amend the daily parameters such as the temperature settings and operating times.

AUTO

The EN OPV system includes a battery accordance with the latest EN standards. This unit ensures that if there is a power failure the ventilator will remain shut for a pre-programmed duration, thereby reducing the prospect of water ingress, unless there is a fire signal, whereupon the ventilator will revert to its failsafe position (normally open). After that time has elapsed, the ventilator will default to the open position.

As an additional precaution, once the air adjacent to the ventilator reaches a pre-set

AUTO

AUTC

temperature (generally either 72, 94 or 141°C), if no fire override signal has received, the ventilator will failsafe to its open position.

Please see the EN OPV leaflet for more details.

AllTo

TUA

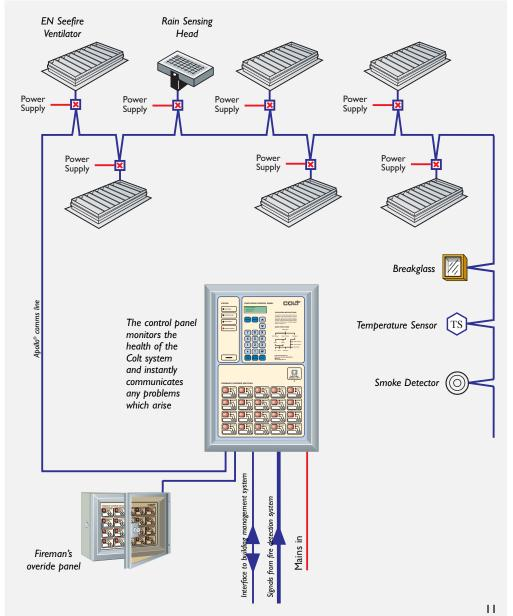
DTUL

OTUA

OTUA

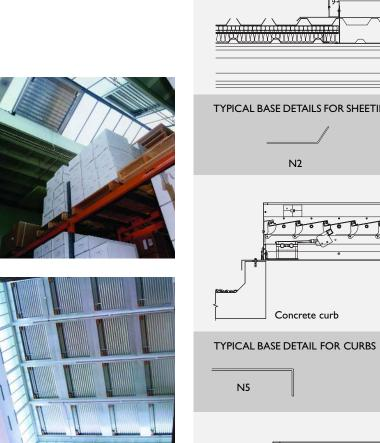
AUTO



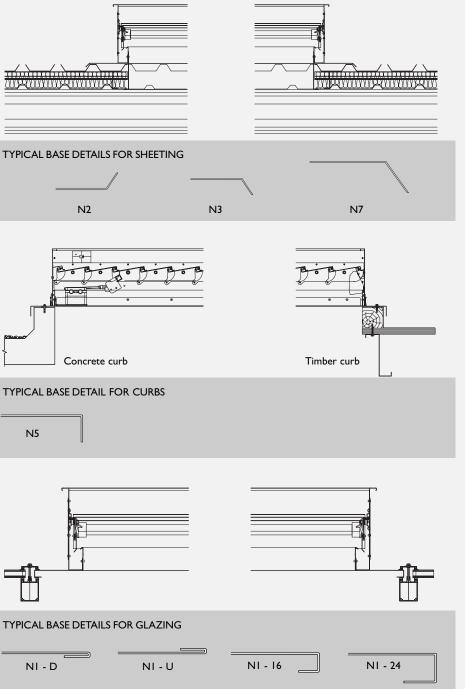


OTU

FIXING DETAILS

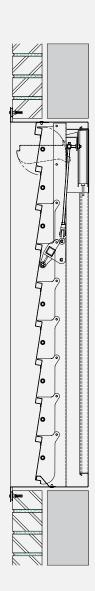






- I Ma On Shan Indoor Games Hall, Hong Kong.
- 2 Dongguan Exhibition Centre, China
- 3 The Light, Leeds.
- 4 Microsoft, Reading
- 5 Siemens Factory, China





TYPICAL FIXING DETAIL INTO BRICKWORK (front flanged version shown)



Above: Hong Kong International Exhibition Centre.

SPECIFICATION

Product Reference EN Seefire

Description

Clear opening natural louvred ventilator. Dual purpose, for highly efficient natural ventilation and smoke control, and suited either for extraction or inlet. Tested to, and in compliance with EN 12101-2.

Material

All principal components manufactured from corrosion resistant aluminium alloy grade 3005 in accordance with EN573-3, with stainless steel fixings.

Sizes

Six width options to suit 426mm throat width (06), to 2000mm throat width (22). Thirteen length options available from 705mm (10), to 3498mm (38) throat length.

Louvre blades

Single skin aluminium/ Insulated double skin aluminium / Twin wall opaque or clear polycarbonate / Single skin Georgian wired, laminated or toughened glass. Fitted with low-loss seals to minimise air leakage or dust entry when closed.

Base fixing type

Aluminium base profile to suit sheeting/ curb/ glazing curtain walling systems.

Controls

24v dc or 230v ac OPV addressable electronic: failsafe open or close, or power to open and close/ Pneumatic: failsafe open or close, or double locking /Manual

For each alternative, option for thermal release at the ventilator for added security.

Guards

Factory fitted Bird guard / Insect guard / Security guard / Burglar guard

Other accessories

Fusible link shield/ Base extension plates/ Base covers and supports/ Sheeting closure pieces

Finish

Mill finish Aluminium/ Polyester Powder Paint Finish.

- I CCM Prague, Czech Republic
- 2 Linde Frigera, Czech Republic.
- 3 Leprosy Relief Association, Singapore
- 4 Ratiopharm, Vienn
- 5 Dongguan Exhibition Centre, China.
- 6 The Swan Centre, Horsham
- 7 DHL, Hong Kong



COÉ

THE COLT PACKAGE

Colt International offers the following services:

- Scheme design of all types of Smoke and Heat Exhaust Ventilation Systems (SHEVS)
- Scheme design of pressurisation systems
- Scheme design of smoke containment systems
- Provision of performance specifications
- Project management
- Supply, installation, commissioning and maintenance of systems, including all necessary controls, which will be designed to interface with others' control systems.

A free full system check will be carried out approximately 9 months after a Smoke Control System has been installed and commissioned by Colt. Besides the opportunity to check that the system is performing as designed, this will allow for any further training of local personnel that may be necessary. Assuming that this visit falls within the warranty period, any defective parts are replaced free of charge. A test certificate will be issued.

Other reasons to choose Colt:

- Colt Smoke Control systems are suited to both commercial and industrial buildings, and may be adapted to suit most architectural requirements.
- Over the years Colt has funded a large proportion of the research into smoke control, and its representatives maintain an unparalleled level of technical expertise.
- Colt's in-house research and development capability ensures that Colt smoke control systems are designed, tested and updated by Colt to meet or exceed relevant legislation and standards.
- The majority of Colt's Smoke Control systems are manufactured in the UK under BS EN ISO 9001:2000 and BS EN ISO 14001:2004.





People feel better in Colt conditions"



Architectural Solutions

Climate Control

Smoke Control

Service and Maintenance

COLT SERVICE

Part of the Colt Group of companies, Colt Service offers a comprehensive range of maintenance packages incorporating the maintenance and repair of all building services equipment including non Colt products.

Colt Service provides a 24 hour, 365 day emergency cover as standard.

MAINTENANCE

Maintenance of a smoke control system is essential. Regular maintenance protects your investment and brings peace of mind that the system will operate effectively in an emergency.

The British Standard BS 5588-12 recommends that smoke control systems should be serviced at least once a year and tested weekly.

New Lane Havant Hampshire PO9 2LY Tel +44(0)23 9245 1111 Fax +44(0)23 9245 4220 info@coltgroup.com

www.coltgroup.com

Colt International Limited